

Activity Pack



COMING SOON TO THEATERS







COMING SOON TO THEATERS

SCAN ME OR MORE FUN STUF





Search forward, backward, up, down, and diagonally to find all 15 hidden words below.



CEO FAMILY TIM TED TABITHA TINA
TEMPLETON
MONEY
MICROMANAGEMENT
UNCLE



WHAT'S THE STORY?

Tim Templeton and his Boss
Baby brother Ted have
become adults and have
drifted away from each other,
but Tim's infant daughter
Tina, a new boss baby with a
cutting-edge approach and
can-do attitude is about to
bring them together again and inspire a new
family business.

ANSWERS

VÎȚASBTJAGTIVÊM
EKIQDNVEVEHDAQX
AGENT JEYTPGBSVA
GKEPAFAMILVOEKE
HVNQSMBKHNVSVBL
AISOBUSINESSXYC
YTABLITHAKMVDNLN
VEPGFTEDPNHAMKU
EMESIPABLVBDONF
DPKMNJERNAMFNVH
LFKEDGXONSOENA
CEOVHVOFIPHLYBJ
YTJNNSEVBKRRSVA
QOPDVYIFJAKOAQP
TNEMEGANAMORÇIM







UNSCRAMBLE





Unscramble the words below, then use them to complete the Boss Baby phrases below.





2 yabb

3 rosder

4 lislped





7 abdro

8 tlsuser

I'm in the _____ business

I'm the Boss __2__

I don't work, I give ____3___

I don't cry over ___4__milk

I'm the boss _____

It's the baby _____

Boss on ______

I get BIG _____

FUN FACT

James Marsden (X-Men franchise) stars as Tim Templeton in The Boss Baby: Family Business.

ANSWERS

5. applesauce 6. revolution 7. board 8. results 7. family 2. baby 3. orders 4. spilled





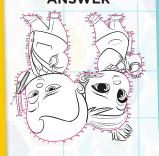
Carefully connect
all the dots
together to reveal
two of your
favorite
characters and then
color them in.




FUN FACT

Building on the success of the first Boss Baby film, which earned more than \$500 million worldwide, The Boss Baby: Family Business is directed by returning filmmaker Tom McGrath and is produced by Jeff Hermann (Kung Fu Panda 3).

ANSWER








DREAMWORKS

COMING SOON TO THEATERS

SCAN ME Dr More fun Stuff!











COMING SOON TO THEATERS

SCAN ME For More fun Stuf




TINA TEMPLETON

Baby Tina is the newest member of Tim and Carol Templeton's family. She may appear to be just an adorable newborn, but like her Uncle Ted, she's a baby with a secret: She's an undercover agent for Baby Corp. too!













Can you help Boss Baby count his money?

Add up the individual coins in each row to get each total, then add the 5 totals together to find out the grand total.

FAMILY BUSINESS

COMING SOON TO THEATERS

SCAN ME Or more fun stuff!




TABITHA

Seven-year-old Tabitha
Templeton is the oldest
of Tim and Carol's two
daughters. Super-smart
and very serious, she
idolizes her successful
Uncle Ted and has big
ambitions for her life.
She'd rather curl up with
her math homework than
play make-believe with her
dad, who worries that
she's missing out on her
own childhood.

ANSWERS

\$1.00, \$1.45, \$2.10, \$1.70, \$2.00, Grand Total \$8.25





MATCHING PAIRS

FUN FACT

"Ted" is actually the nickname for the Boss Baby. His legal name is actually ...Theodore!



Cut out all 12 cards below. Place the cards face down on a flat surface and spread them out so they are not on top of each other.

Player 1 flips two cards to try to find a matching pair.

If the cards match, Player 1 gets a point and gets to go again.

If they do not match, the cards are flipped back over and it is Player 2's turn. Continue until all the pairs are discovered.

Whoever has the most pairs at the end wins!



COMING SOON TO THEATERS

SCAN ME For more fun stuff!



























MAGIC FORMULAS

Baby Corp. has developed a new formula that can turn a grown-up back into a baby for 48 hours. Using the recipes below why not try and make your own formula?.



COMING SOON TO THEATERS

TINA TEMPLETON

Juice of 1 lemon 1 Tbsp. sugar 1 Tbsp. fresh mint leaves A thin slice of orange 8 oz sparkling water 2 or 3 ice cubes

Add the ice to a tall glass. Add the sugar and mint leaves. Add the lemon juice. Pour the sparkling water over and stir really well until sugar is dissolved.



YOUTHFUL SUNRISE

Ingredients:

Orange juice Sugar-free lemonade Grenadine Orange slices or other fruit to serve

Method

Fill your glass about a third of the way up with orange juice.

Add lemonade to fill the glass, leaving a small gap for the grenadine.

Slowly and carefully pour a small amount of grenadine into your glass. The grenadine will sink to the bottom to form a pretty red layer.

Add a slice of orange to the side of your glass.

THE PACIFIER

Ingredients:

2 cups unsweetened coconut milk 2 cups fresh-squeezed orange juice 2 cups pineapple juice

Method

Mix the coconut milk, orange juice and pineapple juice into a large jug.

> Divide into glasses filled with crushed ice.



Ingredients:

1 oz passion fruit purée 2 oz fresh pineapple juice 2 oz cranberry juice

Method

Pour ingredients over into a glass filled with crushed ice in the order above. Garnish with a pineapple slice.









COMING SOON TO THEATERS

NINJA TARGET FLICK

Follow the step-by-step instructions below to make T your very own paper Ninja Throwing Star. Then test your throwing skills using the target. But be careful! These stars have very sharp points and should not be thrown at people.



STEP 2 STEP 1 STEP 3 STEP 4 STEP 5 STEP 6 STEP 7

Start with a square piece of paper.

Fold the left side to the right side, then unfold.

Cut or tear (after only creasing well with your nails) in half at the line.

Fold each piece in half for thinner strips.

Fold both strips in half from top to bottom.

Unfold because all we need is the crease.

Fold the top half to the side at the crease.

Fold the lower half of both sheets opposite to the upper half.

STEP 8

STEP 9

Turn both papers over so they match the positions as shown.

STEP 10

Fold the top squares of both sheets in half as shown.

STEP 11

Fold the bottom squares of both sheets in half as shown.

STEP 12

Fold the top triangles in as shown, but Unfold the top and bottom make sure the base of the triangle does not pass the halfway crease. Also fold in the bottom triangles of both sheets.

STEP 13

triangles of both sheets.

STEP 14

Turn the right sheet over and Place the right sheet on position it exactly as shown.

STEP 15

op of the left sheet.

Tuck the right flap of the bottom sheet under the left side of the top sheet.

STEP 17



Tuck the left flap of the bottom sheet under the right side of the top sheet.

STEP 18



Turn the figure over.

STEP 19

Tuck the above flap into the pocket of the top sheet.

Tuck the lower flap into the other pocket of the top sheet.

STEP 20

STEP 21

Finish! Now you're a ninia with this 4 point ninja star!

